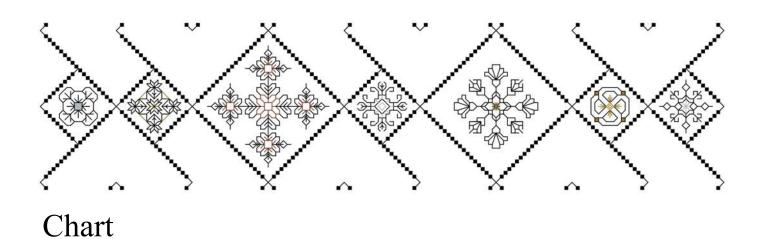
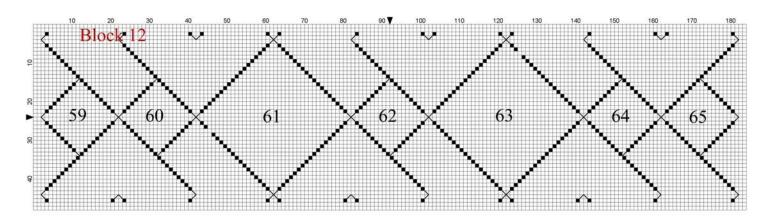
## SAVE THE STITCHES

Blackwork Journey - Designs by Elizabeth Almond Block 12 Patterns 59 - 65

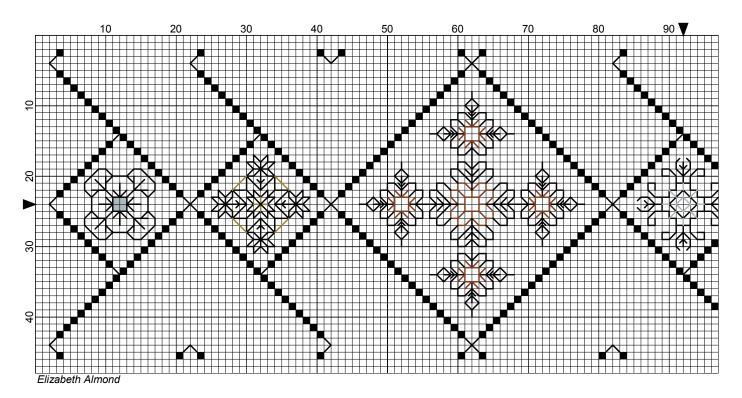


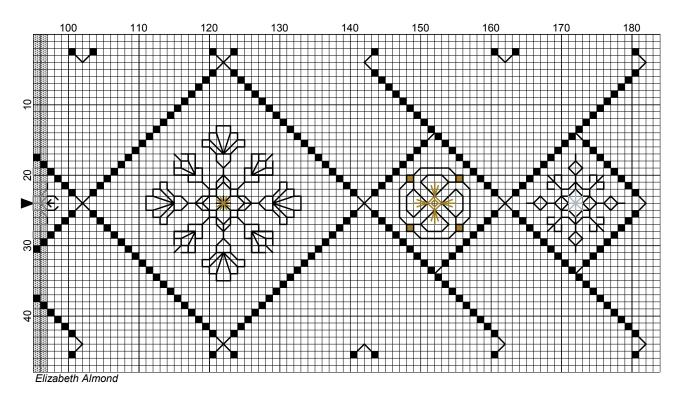


## Numbered blocks



Embroidery






## Save the Stitches Block 12 Patterns 59 - 65

Author: Elizabeth Almond
Copyright: Elizabeth Almond
Grid Size: 184W x 48H

Design Area: 12.86" x 3.14" (180 x 44 stitches)



Block 12 - Full width of pattern. Insert Patterns 59 - 65 as shown in charts

Following on from Block 9, 10 and 11 embroider the framework in cross stitch and insert the next seven patterns into the numbered areas 59 - 65. These are motifs rather than diaper patterns and can be joined together to create larger patterns or used individually.

Stitches:

Cross Stitch

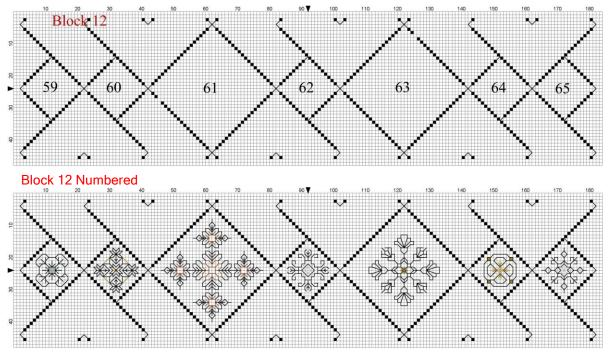
Back Stitch

"Call outs" are metallic cross stitch

Cross stitch is worked in either DMC Cotton Pérlé, or

DMC 310 Black, TWO strands (Frame - cross stitch)

Diaper filling patterns are worked in ONE strand of DMC 310 unless otherwise stated.



Block 12 Patterns 59 – 65